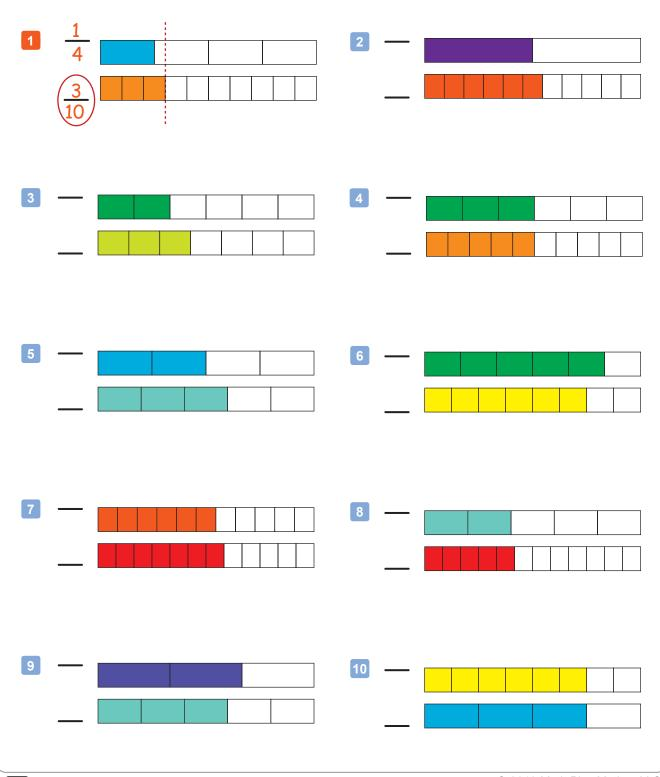


Date:

F-WWP 1

Comparing Fractions Visually

Instructions: For each pair of fraction-bars, write the fractions that are represented by the shaded parts. Then compare the fractions visually and circle the fraction that has the greatest amount. If the amounts are equal, circle both fractions.



© 2013 Math Plus Motion, LLC



Adding Fractions (with Visual Aids)

Name:

Date:

Instructions: Use the pictures to add fractions. Shade the number of squares you would have if the two fraction bars were combined. Then write the resulting fraction. 1 shade the total $\frac{3}{6}$ fraction answer $\frac{2}{6}$ += 2 2 1 += 3 <u>4</u> 8 $\frac{1}{8}$ += 4 1 1 4 += 5 $\frac{2}{6}$ 2 6 += 6 $\frac{2}{3}$ $\frac{1}{3}$ += 7 <u>3</u> 10 4 += 10

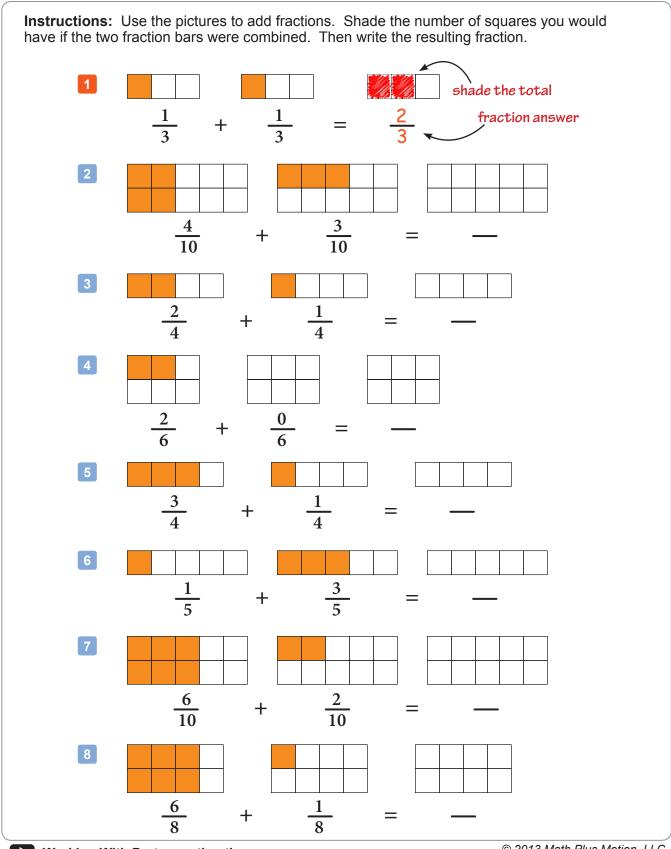




Date:

F-WWP 3

Adding Fractions (with Visual Aids) - Set 2





Date:

Adding Fractions By Procedure

Adding Fractions By Procedure	F-WWP 4
Instructions: Add these fractions using the procedure you learned in the video.	
$1 \frac{1}{5} + \frac{3}{5} = \frac{4}{5} \qquad 2 \frac{3}{10} + \frac{4}{10} = -$	
$3 \frac{6}{8} + \frac{2}{8} = - \qquad 4 \frac{9}{11} + \frac{8}{11} = -$	
5 $\frac{1}{4} + \frac{1}{4} = -$ 6 $\frac{5}{8} + \frac{1}{8} = -$	
$7 \frac{1}{7} + \frac{2}{7} = -$ $8 \frac{5}{16} + \frac{3}{16} = -$	
9 $\frac{4}{5} + \frac{1}{5} = -$ 10 $\frac{1}{18} + \frac{6}{18} = -$	
11 $\frac{3}{9} + \frac{4}{9} = -$ 12 $\frac{6}{14} + \frac{1}{14} = -$	
13 $\frac{1}{2} + \frac{3}{2} = -$ 14 $\frac{8}{3} + \frac{1}{3} = -$	
15 $\frac{5}{4} + \frac{2}{4} = -$ 16 $\frac{7}{9} + \frac{4}{9} = -$	
$17 \frac{4}{10} + \frac{4}{10} = - \\ 18 \frac{5}{15} + \frac{5}{15} = - $	
19 $\frac{5}{12} + \frac{3}{12} = -$ 20 $\frac{8}{20} + \frac{7}{20} = -$	

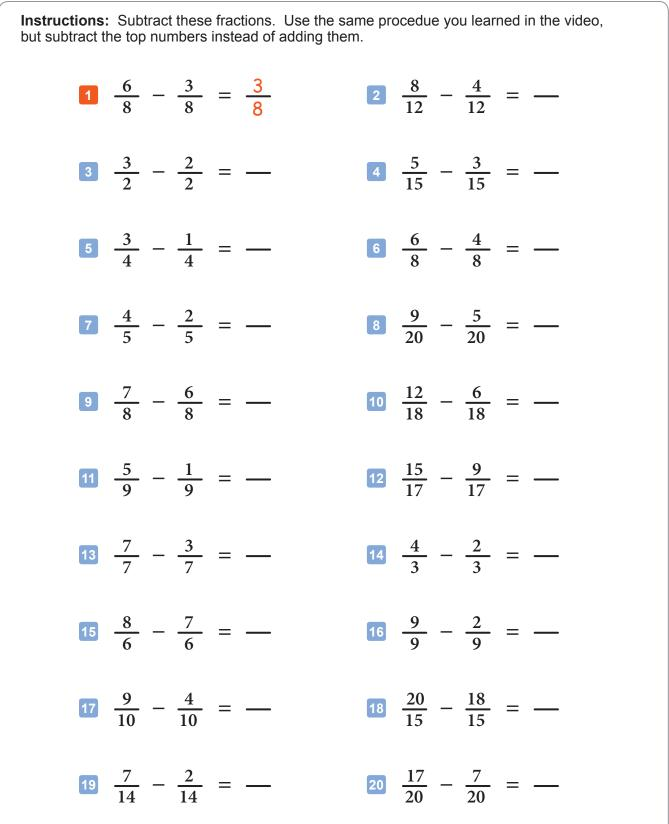




Date:

F-WWP 5

Subtracting Fractions By Procedure



Math Antics[®] Worksheets Name:

Date:

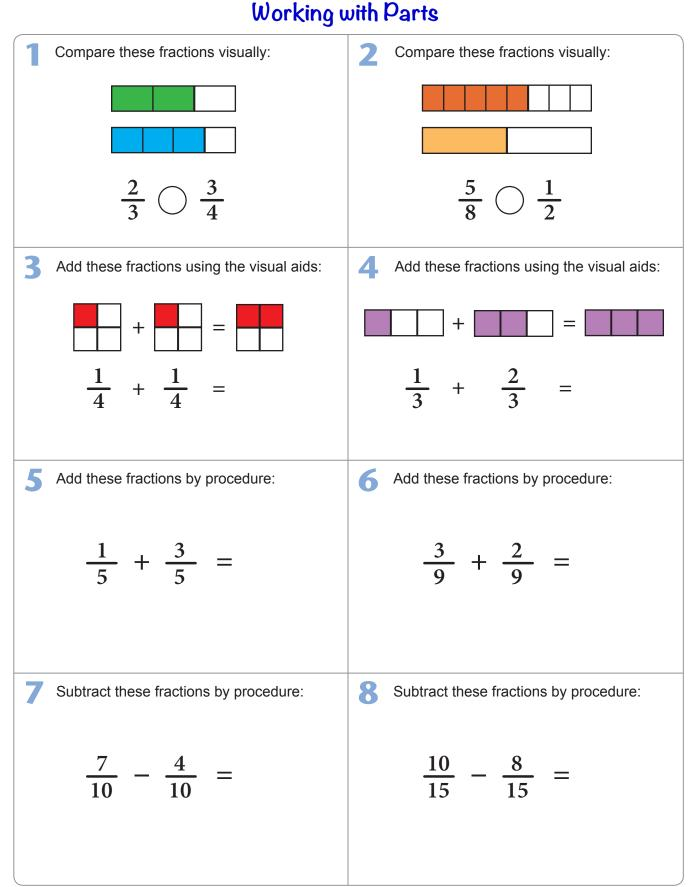
F-WWP 6

Adding & Subtracting Fractions By Procedure

Instructions: Add or subtract these fractions using the procedure you learned in the video.			
$1 \frac{7}{4} + \frac{3}{4} = \frac{1}{4}$	$\frac{.0}{4}$ 2 $\frac{.9}{.16} - \frac{.5}{.16} =$		
$\frac{3}{7} - \frac{4}{7} = -$	$- \qquad \qquad \boxed{4} \frac{10}{14} \ + \ \frac{3}{14} \ = \ -$		
$5 \frac{2}{3} - \frac{0}{3} = -$	$- \qquad \qquad$		
$7 \frac{1}{5} + \frac{3}{5} = -$	$- \qquad 8 \frac{4}{15} + \frac{8}{15} = -$		
$9 \frac{8}{9} + \frac{4}{9} = -$	$- 10 \frac{10}{12} - \frac{2}{12} = -$		
$\frac{3}{2} - \frac{1}{2} = -$	$- \frac{12}{15} + \frac{2}{15} = -$		
13 $\frac{6}{8} + \frac{5}{8} = -$	$- \frac{4}{9} + \frac{3}{9} = -$		
15 $\frac{2}{5} - \frac{2}{5} = -$	$- \frac{16}{5} + \frac{7}{5} = -$		
$\frac{4}{12} + \frac{3}{12} = -$	$- 18 \frac{20}{10} - \frac{18}{10} = -$		
$\frac{19}{10} \frac{8}{10} + \frac{2}{10} = -$	$- 20 \frac{15}{19} + \frac{2}{19} = -$		

math Antics Exercises Name:

Date:

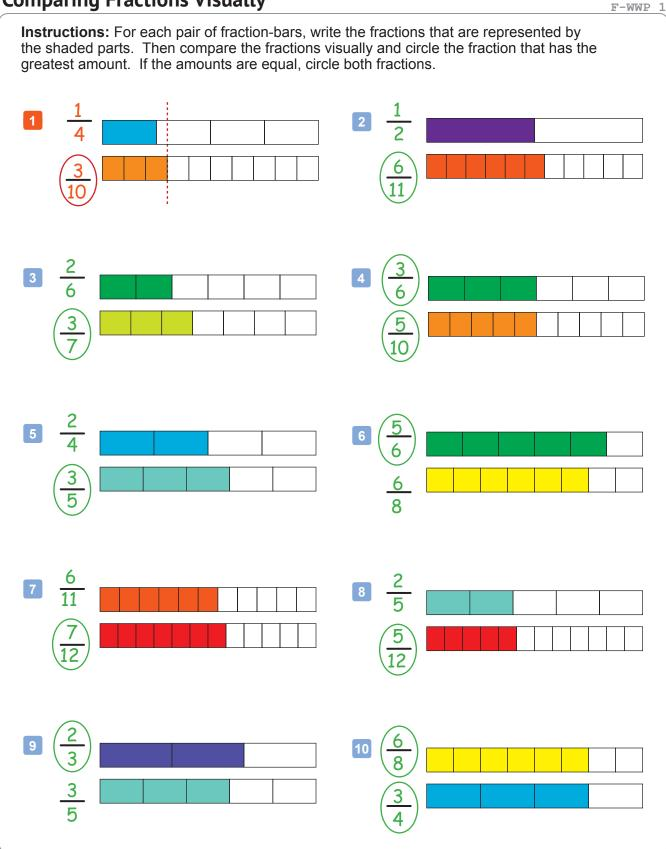


www.mathantics.com



Date:

Comparing Fractions Visually



© 2013 Math Plus Motion, LLC



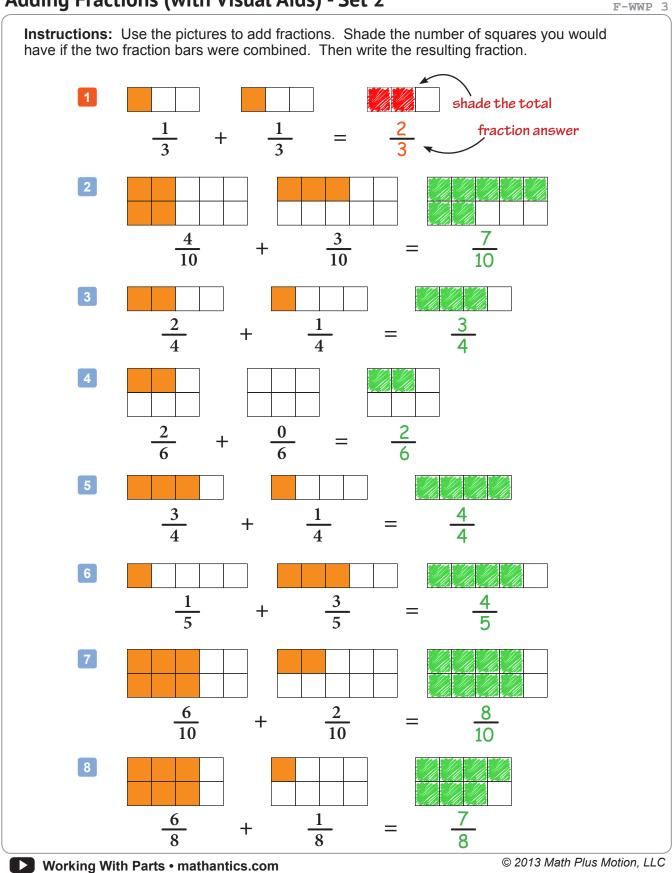
Date:

Adding Fractions (with Visual Aids) F-WWP 2 Instructions: Use the pictures to add fractions. Shade the number of squares you would have if the two fraction bars were combined. Then write the resulting fraction. 1 shade the total $\frac{3}{6}$ fraction answer $\frac{2}{6}$ += 2 2 1 <u>3</u> 5 += 3 4 8 $\frac{1}{8}$ <u>5</u> 8 += 4 $\frac{1}{4}$ 1 2 += 5 $\frac{2}{6}$ 2 6 += 6 2 $\frac{1}{3}$ <u>3</u> 3 += 7 <u>3</u> 10 7 10 4 += 10



Date:

Adding Fractions (with Visual Aids) - Set 2





Date:

Adding Fractions By Procedure

Adding Hactions By Hoccaale	F-WWP 4		
Instructions: Add these fractions using the procedure you learned in the video.			
$1 \frac{1}{5} + \frac{3}{5} = \frac{4}{5} \qquad 2 \frac{3}{10} + \frac{4}{10} = \frac{7}{10}$			
$3 \frac{6}{8} + \frac{2}{8} = \frac{8}{8} \qquad 4 \frac{9}{11} + \frac{8}{11} = \frac{17}{11}$			
5 $\frac{1}{4} + \frac{1}{4} = \frac{2}{4}$ 6 $\frac{5}{8} + \frac{1}{8} = \frac{6}{8}$			
7 $\frac{1}{7} + \frac{2}{7} = \frac{3}{7}$ 8 $\frac{5}{16} + \frac{3}{16} = \frac{8}{16}$			
9 $\frac{4}{5} + \frac{1}{5} = \frac{5}{5}$ 10 $\frac{1}{18} + \frac{6}{18} = \frac{7}{18}$			
11 $\frac{3}{9} + \frac{4}{9} = \frac{7}{9}$ 12 $\frac{6}{14} + \frac{1}{14} = \frac{7}{14}$			
13 $\frac{1}{2} + \frac{3}{2} = \frac{4}{2}$ 14 $\frac{8}{3} + \frac{1}{3} = \frac{9}{3}$			
15 $\frac{5}{4} + \frac{2}{4} = \frac{7}{4}$ 16 $\frac{7}{9} + \frac{4}{9} = \frac{11}{9}$			
$\begin{array}{rrrrrrrrrrrrrrrrrrrrrrrrrrrrrrrrrrrr$			
19 $\frac{5}{12} + \frac{3}{12} = \frac{8}{12}$ 20 $\frac{8}{20} + \frac{7}{20} = \frac{15}{20}$			





Date:

Subtracting Fractions By Procedure

Instructions: Subtract these fractions. Use the same procedue you learned in the video, but subtract the top numbers instead of adding them. $\frac{6}{8} - \frac{3}{8} = \frac{3}{8}$ $\frac{8}{12} - \frac{4}{12} = \frac{4}{12}$ $3 \frac{3}{2} - \frac{2}{2} = \frac{1}{2}$ $4 \quad \frac{5}{15} \quad - \quad \frac{3}{15} \quad = \quad \frac{2}{15}$ $\frac{6}{8} - \frac{4}{8} = \frac{2}{8}$ **5** $\frac{3}{4} - \frac{1}{4} = \frac{2}{4}$ $\frac{4}{5} - \frac{2}{5} = \frac{2}{5}$ $\frac{9}{20} - \frac{5}{20} = \frac{4}{20}$ 9 $\frac{7}{8} - \frac{6}{8} = \frac{1}{8}$ 10 $\frac{12}{18} - \frac{6}{18} = \frac{6}{18}$ 11 $\frac{5}{9} - \frac{1}{9} = \frac{4}{9}$ 12 $\frac{15}{17} - \frac{9}{17} = \frac{6}{17}$ 13 $\frac{7}{7} - \frac{3}{7} = \frac{4}{7}$ 14 $\frac{4}{3} - \frac{2}{3} = \frac{2}{3}$ 16 $\frac{9}{9} - \frac{2}{9} = \frac{7}{9}$ 15 $\frac{8}{6} - \frac{7}{6} = \frac{1}{6}$ $\frac{17}{10} \frac{9}{10} - \frac{4}{10} = \frac{5}{10}$ **18** $\frac{20}{15} - \frac{18}{15} = \frac{2}{15}$ 19 $\frac{7}{14} - \frac{2}{14} = \frac{5}{14}$ 20 $\frac{17}{20} - \frac{7}{20} = \frac{10}{20}$



math Antics Worksheets

Name:

Date:

F-WWP 6

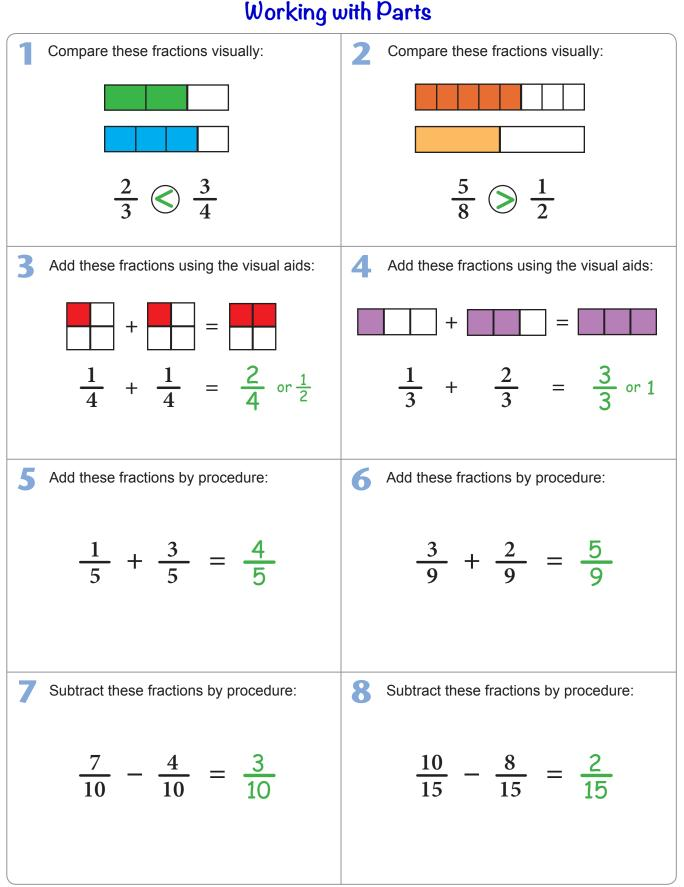
Adding & Subtracting Fractions By Procedure

Instructions: Add or subtract these fractions using the procedure you learned in the video. $2 \frac{9}{16} - \frac{5}{16} = \frac{4}{16}$ $\frac{7}{4} + \frac{3}{4} = \frac{10}{4}$ $\frac{6}{7} - \frac{4}{7} = \frac{2}{7}$ $4 \quad \frac{10}{14} + \frac{3}{14} = \frac{13}{14}$ $5 \frac{2}{3} - \frac{0}{3} = \frac{2}{3}$ $\frac{3}{7} - \frac{2}{7} = \frac{1}{7}$ $7 \frac{1}{5} + \frac{3}{5} = \frac{4}{5}$ $\frac{4}{15} + \frac{8}{15} = \frac{12}{15}$ 10 $\frac{10}{12} - \frac{2}{12} = \frac{8}{12}$ 9 $\frac{8}{9} + \frac{4}{9} = \frac{12}{9}$ 11 $\frac{3}{2} - \frac{1}{2} = \frac{2}{2}$ 12 $\frac{14}{15} + \frac{2}{15} = \frac{16}{15}$ 13 $\frac{6}{8} + \frac{5}{8} = \frac{11}{8}$ 14 $\frac{4}{9} + \frac{3}{9} = \frac{7}{9}$ 15 $\frac{2}{5} - \frac{2}{5} = \frac{0}{5}$ 16 $\frac{1}{5} + \frac{7}{5} = \frac{8}{5}$ $\frac{4}{12} + \frac{3}{12} = \frac{7}{12}$ 18 $\frac{20}{10} - \frac{18}{10} = \frac{2}{10}$ 19 $\frac{8}{10} + \frac{2}{10} = \frac{10}{10}$ 20 $\frac{15}{19} + \frac{2}{19} = \frac{17}{10}$



math Antics Exercises Name:

Date:



See Video for step-by-step solutions to each problem.